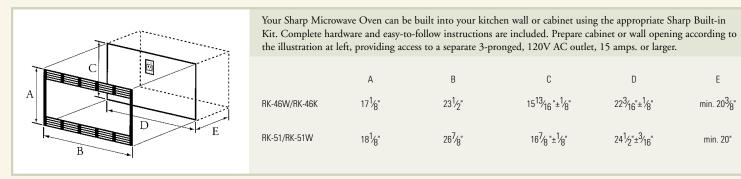
Specifications

MODEL	R-540DW	R-440DK R-440DW	R-340DK R-340DW	R-435DK R-435DW	R-335DK R-335DW
OVEN CAPACITY:	2.0 cu. ft.	1.6 cu. ft.	1.2 cu. ft.	1.6 cu. ft.	1.2 cu. ft.
COOKING UNIFORMITY	Carousel Turntable System: 16" diameter glass	Carousel Turntable System: 14 1/8" diameter glass	Carousel Turntable System: 13 1/8" diameter glass	Carousel Turntable System: 14 1/8" diameter glass	Carousel Turntable System 13 1/8" diameter glass
SMART & EASY TOUCH SCREEN DISPLAY	Large LCD Screen 10 lines - 26 characters	Large LCD Screen 10 lines - 26 characters	Large LCD Screen 10 lines - 26 characters	Large LCD Screen 10 lines - 26 characters	Large LCD Screen 10 lines - 26 characters
SPECIAL FEATURES	On-Screen Recipes - 24 choices; No Guess Cooking - 36 choices; SuperDefrost - 3 foods; CompuDefrost™ - 6 foods; More From Your Microwave; Breakfast Bar - 6 foods; Lunch on the Run - 6 foods; One Dish Dinners - 6 recipes; Low Calorie Entrees - 6 recipes; Supper Soups and Sauces - 6 recipes; Delicious Desserts - 6 recipes. Beverage Center - 2 choices.				
SENSOR SETTINGS	3 Instant Sensors 27 Sensor Settings	3 Instant Sensors 27 Sensor Settings	3 Instant Sensors 27 Sensor Settings		
OUTPUT POWER	1200W	1200W	1150W	1200W	1150W
OUTSIDE DIMENSIONS (W x H x D)	24" x 13 3/8" x 19 1/8"	21 5/8" x 12 3/8" x 18 7/16"	20 1/2" x 11 7/8" x 17 1/8"	21 5/8" x 12 3/8" x 18 7/16"	20 1/2" x 11 7/8" x 17 1/8"
OVEN DIMENSIONS (W x H x D)	17 3/8" x 10 1/2" x 18 5/8"	15 3/4" x 9 5/8" x 17 7/8"	14 3/4" x 8 3/4" x 15 3/4"	15 3/4" x 9 5/8" x 17 7/8"	14 3/4" x 8 3/4" x 15 3/4"
OVEN INTERIOR	All models: Acrylic interior with oven light				
APPROX. WEIGHT	Net: 41 lb. Shipping: 46 lb.	Net: 37 lb. Shipping: 41 lb.	Net: 33 lb. Shipping: 37 lb.	Net: 37 lb. Shipping: 41 lb.	Net: 33 lb. Shipping: 37 lb.
AC LINE VOLTAGE	All models: 120V, single phase, 60Hz, AC only				
AC POWER REQUIRED	1.65kW, 14.6A	1.65kW, 14.6A	1.62kW, 13A	1.65kW, 14.6A	1.62kW, 13A
SAFETY COMPLIANCE	All models: FCC, DHHS, UL listed				
OPTIONAL ACCESSORIES (AVAILABLE AT EXTRA COST)	R-540DK: Built-in-Kit RK-51 (Black)+ R-540DW: Built-in-Kit RK-51W (White)+	R-440DK: Built-in-Kit RK-46K (Black)+ R-440DW: Built-in-Kit RK-46W (White)+		R-435DK: Built-in-Kit RK-46K (Black)+ R-435DW: Built-in-Kit RK-46W (White)+	
UPC CODES	R-540DK: 074000638440 R-540DW: 074000638457	R-440DK: 074000638334 R-440DW: 074000638341	R-340DK: 074000608184 R-340DW: 074000608191	R-435DK: 074000638310 R-435DW: 074000638327	R-335DK: 074000608160 R-335DW: 074000608177

All Sharp Microwave Ovens require a minimum 15 amp circuit. Specifications subject to change without notice. Output wattage based on IEC Test Procedure. +Refer to operation manual for installation instructions.

OPTIONAL BUILT-IN-KIT





Sharp Electronics Corporation Sharp Plaza, Mahwah, NJ 07430-2135 For more information call: 1-800-BE-SHARP www.sharp-usa.com ©2000 Sharp Electronics Corporation



SMART & EASY | touch screen microwaves

You Won't Believe What They Can Do



As consumers continue to squeeze more out of life, they increasingly value their time — and their health. That's why Sharp, a world leader in microwave ovens, has developed Smart & Easy™ Touch Screen microwaves. They're fast, they're simple, and they've taken the guesswork out of microwave cooking! With Smart & Easy, even the busiest consumers can cook complete and healthy meals.

You won't believe what they can do! Breakfasts, lunches, soups, snacks, beverages, you name it. All are prepared by following the step-by-step directions displayed on the Smart & Easy Touch Screen. And, like all Sharp microwaves, these ovens feature the Sharp Carousel® turntable, ensuring that foods heat, defrost and cook evenly.





The R-440D has 1.6 cubic feet of cookin space, a 14 1/8" diameter Carousel turntable, and 1200 watts of power! (Shown in white, also availabe in black.)

No-Guess Cooking


Smart & Easy's exclusive No-Guess Cooking technology combines Sharp's No-Guess Sensor with programmed "intelligence" to automatically determine when food is defrosted, heated, or cooked. 6x6 No-Guess Cooking offers a selection of six food categories, each of which offers a choice of six foods. That's 36 different foods that can be cooked by following the simple, foolproof, cooking steps offered by the interactive Touch Screen!

MORE FROM YOUR MICROWAVE

Smart & Easy's More From Your Microwave goes even further, leading the user through quick and complete recipes for One Dish Dinners, Low Calorie Entrees, Supper Soups & Sauces, and Delicious Desserts. Following the simple instructions on the Touch Screen, users can easily prepare appealing recipes such as Salsa Chicken, Seafood Pasta, and Stuffed Acorn Squash — along with many other delicious foods!

More From Your Microwave Touch Screen

More From Your Microwave offers a selection of step-by-step, interactive recipes — along with Breakfast Bar and Lunch on the Run, pre-programmed cooking options!



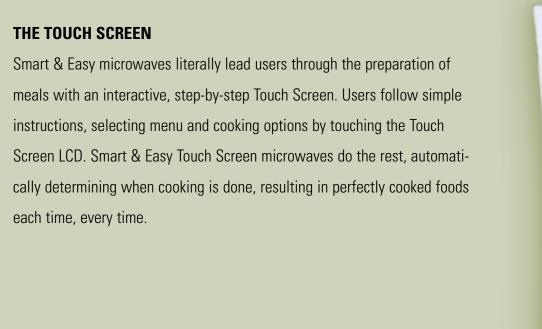
INGREDIENTS

- 1 c sliced celery
- 1/2 c chopped red pepper
- 1/2 c chopped green pepper
- 1/2 c sliced green beans
- 1 large onion, minced

- 28 oz. can crushed tomatoes 19 oz. can kidney beans, rinsed and drained 19 oz. can black beans, rinsed and drained

- 2 tbsp chili powder
- 2 tsp Italian seasoning
- 1 tsp salt
- Garnish: Parmesan cheese or sour cream

Combine in a 3-quart casserole the first twelve ingredients. Then stir in remaining five ingredients. Cover. When you touch



Improve Meals by Just a Touch



TOUCH-SCREEN

MINUTE STOP CLEAR START ONE TOUCH SENSOR

6x6 NO GUESS COOKING

More From Your Microwave

The Smart & Easy Touch Screen "talks" with users through an advanced, two-color LCD.



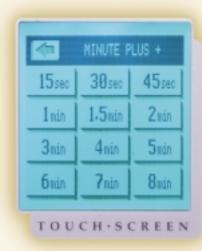


One-Touch Cooking and More

The Smart & Easy control panel also showcases Sharp's One Touch Sensor options. Automatically adjusting power levels and time, the One-Touch Sensor ensures that popular items like baked potatoes and popcorn are prepared to perfection. Smart & Easy also uses One Touch Sensor technology for reheating leftovers, quick meals or anytime snacks!

It's hard to believe how many options are built-in to these powerful microwave ovens! Consider the Beverage Center, which prepares or reheats coffee and tea.

Or Minute Plus, which automatically sets the oven for one minute of cooking time with a single touch.



Minute Plus+ Screen

Minute Plus technology makes setting cooking time a snap! With a single touch, the Minute Plus button automatically sets cooking time to one minute. And Minute Plus+ (found on the Touch Screen) provides quick access to even more one-touch settings!



Sensor Technology

Popcorn Sensor auotmatically makes perfect microwave popcorn. No need to calculate cooking time or power level.



R-340DW

Smart & Easy R-340D is the apartment dweller's dream — 1.2 cubic feet of cooking space with a 13 1/8" diameter Carousel turntable and 1150 watts of power. (Shown in white, also available in black.)



R-335DK

Smart & Easy's line of non-sensor ovens has a pre-programmed Instant Action panel — ready to prepare the most popular foods and snacks to perfection! The R-335D (shown) is 1.2 cubic feet and has 1150 watts of power. The R-435D (not shown) is even roomier — 1.6 cubic feet of cooking space and 1200 watts of power. (Both models available in black or white.)

Super-Fast Defrosting

Even defrosting frozen foods couldn't be simpler. SuperDefrost, another Sharp exclusive, is pre-programmed to defrost the most common portions of meat and poultry perfectly. For defrosting a wider range of foods and weights, Smart & Easy includes CompuDefrost™ technology, which is designed to defrost food quickly and evenly — without cooking edges.

FAST, POWERFUL AND SIMPLE

The Smart & Easy Touch Screen microwaves have covered it all. They're fast, they're powerful, and they're simple. It's all here: 62 automatic settings; 24 interactive recipes; super-fast defrosting; and one-touch technology. Even the busiest of today's consumers agree that it's a snap to prepare complete meals in these powerful ovens. Because they're smart — and they're easy!



Lunch and Dinner Favorites Panel

The R-335D and R-435D give step-by-step instructions for preparing lunches, along with complete, interactive recipes for cooking dinners (like Spicy Couscous, Beef Burgundy, or Vegetarian Orzo)!



TO THE PROPERTY OF THE PROPERT

-540DK

The R-540D is capable of cooking meals for the extended family; it has 2.0 cubic feet of cooking space, a 16" diameter Carousel turntable, and 1200 watts of power! (Shown in black, also available in white.)

three

Smart & Easy Touch Screen





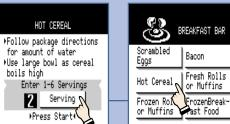




boils high



4 cups







> VEGETABLES







6 Choices

Casserole

Soup

Getting Started

SET THE CLOCK

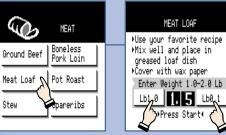
Plug in the microwave oven. After the introduction, you make your first choice. Choose from SET CLOCK or VIDEO DEMO. Let's set the clock. Select SET CLOCK and follow the prompts.

VIDEO DEMO

The VIDEO DEMO is designed to play on the sales floor continuously; therefore the melodies are eliminated when VIDEO DEMO is selected, when the oven is first plugged in. You may press STOP/CLEAR at any time to exit the VIDEO DEMO

DEMO MODE

Like most other Sharp microwave ovens, this oven is equipped with a HIDDEN DEMONSTRATION MODE. We recommend HIDDEN DEMO MODE be used at all times on the sales floor. This mode allows you to demonstrate the operation of any feature quickly and easily with no microwave energy in the oven. To access HIDDEN DEMO MODE simply press and hold the STOP/CLEAR for 3 seconds until you hear an audible tone, then quickly press the STOP/CLEAR four times. A special melody will sound when HIDDEN DEMO MODE is set. To exit HIDDEN DEMO MODE, simply repeat the same procedure.



BAKED POTATOES

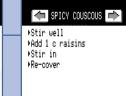














SPICY COUSCOUS



Adjustment

Video Demo

Screen